



MLS 6690997 Lake Land

\$174,250

Description:

Beautifully wooded large lake shore parcels on the Turtle Lake chain north of Bemidji. East facing lots on Little Turtle Lake. Mature hardwood trees with great views and reasonable elevation to a great body of water. Easement access to the parcels.

Additional Details:

Lot Acres 11.85 Lot Dimensions 450x1000

School District 31
Taxes \$256
Taxes with Assessments \$256
Tax Year 2024

Additional Features:

Driving Directions:

North on Irvine Ave 8 miles, left on Silver Lake Rd NW, road turns right and becomes Puposky Rd. Continue for 2.5 miles. Right at #17694. When driveway splits - Lots A & C are to the left and Lots D, E, F are to the right.



Listed By: Century 21 Dickinson

Affinity Real Estate Inc. participates in the Regional Multiple Listing Service of Minnesota, Inc Broker Reciprocity (sm) program, allowing us to display other broker's listings on our website. All properties are subject to prior sale, change or withdrawal.




Call Affinity Real Estate
218-237-333
info@affinityrealestate.com








Affinity Real Estate - 600 Park Avenue South - Park Rapids MN 56470




 $website: www. Affinity Real Estate.com \mid email: info@affinity real estate.com \mid office: 218-237-3333 \mid fax: 218-237-3377 \mid fax: 218-237-377 \mid fax: 218-237-377$





 $website: www. Affinity Real Estate.com \mid email: info@affinity real estate.com \mid office: 218-237-3333 \mid fax: 218-237-3377 \mid fax: 218-237-377 \mid fax: 218-23$













 $website: www. Affinity Real Estate.com \mid email: info@affinity realestate.com \mid office: 218-237-3333 \mid fax: 218-237-3377 \mid fax: 218-237-377 \mid$

